INFO- 2142 Primljeno / Received: 2015-05-05 UDK 339.138:614.27:659.1(497.4) Preliminary Communication / Prethodno priopćenje

# CONSUMERS IN SLOVENIA AND ADVERTISING OF NON-PRESCRIPTION MEDI-CINES

## POTROŠAČI U SLOVENIJI I OGLAŠAVANJE LIJEKOVA BEZ RECEPTA

#### Malči Grivec

School of Business and Management Novo mesto, Slovenia Visoka škola za upravljanje i poslovanje Novo mesto, Slovenija

#### Abstract

Modern information society enables the consumer to search for any information at any time, but the information quality can be questionable. Moreover, the Internet and television blur the boundaries of the advertising, allowing the consumer to be confronted with ads for products and services of any country, regardless of the national restrictions. The aforementioned facts are particularly problematic in the field of medicinal products. Pharmaceutical companies enable more resources and funding for medicine advertising from year to year. Slovenia is not an exception. Although, medicine advertising in Slovenia is highly regulated. Thus, it is permitted to advertise only non-prescription medicines to the endconsumer, while prescription drugs can be advertised only to professionals, that is, persons who are authorized to prescribe or supply medicine products. Such arrangement is known in most of the world, the only exceptions are the United States and New Zealand, where advertising of prescription medicines is also allowed. In this article we briefly introduce the concept of marketing communication, with the greatest emphasis placed on advertising. After that we present the rules for medicine advertising in the world and in Slovenia and analyse the expenditures for the medicine advertising. In the last part of the article we represent our results of the research in Slovenia, through which we examined the extent to which consumers trust the information in the medications adverts. Besides that, we also studied the consumers and doctors attitudes towards to advertising in general and their relation to the advertising of non-prescription medicines. We were particularly interested in whether the attitude towards this type of advertising among consumers and physicians vary.

#### Sažetak

Suvremeno informacijsko društvo omogućava potrošaču da u bilo koje vrijeme zatražiti bilo kakve informacije, pri tome može biti kvaliteta informacija upitna. Također, internet i televizija zamagljuju granice oglašavanja. Dakle, potrošač može biti suočen s oglasima za proizvode i usluge bilo koje zemlje, bez obzira na nacionalna ograničenja. Navedene činjenice su posebno problematične kad je područje lijekova u pitanju. Farmaceutske tvrtke godišnje na oglašavanje lijekova posvete više i više resursa. Slovenija u tome nije iznimka. U Sloveniji je oglašavanje lijekova regulirano. Taj trenutak su u Sloveniji krajnjim potrošačima oglašeni samo lijekovi bez recepta, a o lijekovima na recept može se obavijestiti samo stručnu javnost, odnosno osobe koje su ovlaštene propisivati ili dostaviti lijekove. Takav aranžman je u većini svijeta, jedine iznimke su Sjedinjene Države Amerike i Novi Zeland, gdje je dopušteno i oglašavanje lijekova na recept. U ovom radu ukratko predstavljamo koncept marketinške komunikacije, a najveći naglasak stavljen je na oglašavanje. U nastavku donosimo pravila o oglašavanju lijekova u svijetu i u Sloveniji i analiziramo izdatak za oglašavanje lijekova. U posljednjem dijelu rada predstavljeni su rezultati istraživanja u Sloveniji kroz koje smo ispitali u kojoj mjeri potrošači vjeruju informacijama u oglasima za lijekove. Također smo proučavali stavove potrošača i liječnika na oglašavanje u cjelini te njihov odnos prema oglašavanju lijekova bez recepta. Pri tome, bili smo posebno zainteresirani da li se stav prema ovoj vrsti oglašavanja među potrošačima i liječnika razlikuju.

## 1 Introduction

When a person was sick in the past, the doctor was more or less the only one to be relied on for the treatment. Even when the illness was diagnosed by the doctor, the individual didn't have many different treatment options. Fortunately, it is no longer the same. Individuals are becoming more educated and increasingly want to be actively involved in the treatment process. In addition, we have now a lot of (effective) medications, which can eliminate the symptoms and / or cure a particular medical condition. However, it is becoming more common for the individuals to use medications for self-treatment or the so-called non-prescription medicines. Because the offer of medicines is larger from day to day, the manufacturers devote more effort to the medicine advertising. Medications are considered generally useful, but if used improperly, they can be harmful. As a result, the information regarding medicines is regulated, which means that the pharmaceutical industry cannot prepare the information on medicines completely unattended. This is especially true for providing information in advertisements. Therefore, the above mentioned is regulated in detail in each country.

## 2 Marketing communication

Generally speaking, we can say that marketing communication is produced with a purpose of informing consumers about a product, persuading them to buy something or agree with something, creating a positive opinion about a product and/or give the latter symbolic significance or in other words, showing how a particular product can solve a problem consumer has more efficiently than any other (similar) product /1/. Nowadays companies encounter difficulties when they are trying to figure out how their market communication can reach their target groups and, more importantly, how to make them behave in a certain way, since we are all literally overloaded with all kinds of messages all the time. That is true for ads of medicine too. Nevertheless, marketing communication is understood as a process that involves a coordination of all dealer's or manufacturer's efforts, used to establish channels for the flow of information and persuasion in order to sell a product or services or promote a certain idea /2/. Traditional understanding of communication

at marketing and a purpose of

Advertising is any paid form of non-personal presentation and promotion of ideas, goods or services paid by the known contracting authority /7/ that informs and persuades the target market through the media. In addition to informing, the purpose of advertising is to persuade and influence change of certain positions and therefore to influence the appropriate consumer campaign indirectly. All this allows the company to achieve its objectives /8/. Successful communication must also change the consumer message perception and make sure that the consumer will remember the advertised product /9/. To achieve these goals, the ads must be attractive, creative and placed in the appropriate media /10/. Advertising is the most important tool of communication for those who offer products and services to a wide range of people /11/. In this case communication is carried out via the mass media, reaching many consumers all at once. The latter is also suitable for

claims that market communication network consists of advertising, sales acceleration, personal sales, public relations and direct marketing /3/. For a successful marketing communication it is required to have an appropriate combination of all available tools, because only in this way the consumer is taken through every stage of the purchase process /4/. It is also the only way a company "creates" a loyal consumer.

Notwithstanding the mentioned facts, we must be aware that communication of pharmaceutical companies slightly varies due to the specificity of the products. Therefore, the market of medicines and the decisions on this market should be observed through the following three aspects /5/

- the medication prescriber, who is the decision maker,
- the consumer or the medicine user (patient) and
- the payer who is a state and / or the individual consumer.

The target groups of pharmaceutical companies are very different – doctors and consumers /6/. Under the Slovenian law all tools that companies use to advertise medicines are understood or recognized under the term advertising.

# **2.1** Advertising of medicinal products in the world and in Slovenia

medicine advertising of the pharmaceutical companies.

Medicine advertising can be defined as messages by pharmaceutical companies, which seek to inform, persuade and even entertain the target audience. All with one aim - to influence opinion and behaviour of the addressee /12/. The latter is essential for the pharmaceutical companies /13/. At the same time, we should emphasize that the pharmaceutical companies' marketing communication is very limited, because the interests of the consumers are protected. Thus, the area, in addition to the laws, comprises the self-regulatory codes, serving to allow the companies themselves to enable the public to understand and control the appropriate relationship between the parties. All this is performed with the aim of strengthening the confident relationship of all shareholders and the public to health professionals, institutions and the pharmaceutical industry itself. The fact is that some form of medicine advertising has always existed and will exist in the future as well, as companies do not want to change their business model, which operates well and is effective. Depending on the amount invested (next section), the pharmaceutical companies are all aware that advertising works. However, we must acknowledge that, although it seems that the expenses of adverts focused on end-consumers are high, they are extremely low, compared to the amount which pharmaceutical companies pay to promote their products to doctors /14/. Medicine advertising is very differently arranged throughout the world. Thus, the advertising of prescription medications directly to consumers is allowed only in the United States /15/ and New Zealand (since 1991). At the same time, the rest of the market, especially the European Union market, where one third of the global sales of medicines is performed, is interesting for pharmaceutical companies in terms of advertising. Thus, many pharmaceutical companies, began directing their marketing communication, despite limitations, directly to consumers /16/, however, in accordance with the restrictions. Although it is generally considered that advertising should contain only approved indications, it should not be directed to children, and it should not create fear or apprehension. Basic standards of advertising should ensure that the information conveyed is truthful and not misleading to consumers /17/. In Slovenia, the medicine advertising is regulated by Chapter 14 of the Medicinal Products Act /18/ and by the ISSN 1330-0067

Rules on Advertising of Medicines /19/, which set out detailed conditions and methods of advertising. According to the Medicinal Products Act (ZZdr-2) and the Rules on Advertising of Medicines, the concept of medicine advertising includes all kinds of informing, including information from door to door, propaganda and promotion, which is intended to stimulate the prescription, supply, sale or use of medicines. The acts especially highlight that only advertising of the medicines, approved for marketing authorization in accordance with the Medicinal Products Act is permitted.

Depending on the target group, the medicine advertising is divided to /20/:

- advertising to the general public nonprofessional groups and individuals
- advertising to the experts persons authorized to prescribe or supply medicines.

In Slovenia, only advertising of the nonprescription medicines to the general public or the consumers is permitted. Non-prescription medicines are medicines, which are approved as safe and effective for use without a doctor's prescription. These and other self-care products are available without medical supervision and can be purchased by patients and consumers in pharmacies.

# **2.2** Advertising the non-prescription medicines in Slovenia

Based on the Medicinal Products Act and the Rules on Advertising of Medicines, only medicines available without prescription may be advertised to the general public. The law explicitly prohibits advertising of prescription drugs to the general public, including advertising and publishing information about medicines containing psychotropic or narcotic substances. In addition, the law also prohibits the direct distribution of medicines for promotional purposes to end-users, medical professionals and health-care providers.

The Rules on Advertising of Medicines define the concept of advertising to the general public as all forms of promotion and informing the nonprofessional groups and individuals about certain medications. It requires the advertising to be carried out in a manner that the advertisement can be clearly recognized and that the product is clearly presented as a medication. Advertising any nonprescription medicines to the general public must also contain at least the following information /21/:

- name and common name if the medication contains only one active ingredient;
- data that are essential for efficient, accurate and rational use of the medicine;
- clear and legible reminder in written, pictorial or verbal form - the instruction manual importance, which should be written as follows: "Always read the instructions before use! Consult your physician or pharmacist about the risk and the possible side effects."

Similar policies or warnings in advertisements are also known in other countries. Some examples of messages that have been adopted by some countries are **/22**/:

- Portugal: "Read the information on the label or in the leaflet."
- Poland: "Read carefully the instructions on the package leaflet or on the outer packaging."
- Argentina & Australia: "Read the instructions for use carefully and consult a doctor in case of doubt."
- Brazil: "Ask for medical advice if symptoms do not disappear."
- Canada: "This product may not be right for you. Always read and follow the label."

The Medicinal Products Act /23/ below defines that an advertisement for the non-prescription medicine to the general public should not contain any information which:

- give the impression that a medical consultation or surgical operation is unnecessary;
- suggest that the effects of taking the medicine are guaranteed, that there are no side effects or that it is better than any other medicine or that it is the equivalent to any other treatment or medicinal product;
- indicate that the person's health can be improved only by taking the advertised medicine;
- suggest that the condition of a person can get worse without taking the advertised medicine (with the exception of vaccination programs);

- are directed exclusively or principally towards children;
- refer to a recommendation by scientists, health professionals and public celebrities, who could encourage the consumption of medicinal products due to their influence in media;
- indicate that the product is a food, cosmetic or other product;
- indicate that the safety and effectiveness of the product are the result of the natural origin;
- could, according to a description or detailed representation of a case history, lead to erroneous self-diagnosis;
- use an improper, alarming or misleading terms, to claim the recovery or
- use an improper, alarming or misleading terms, pictorial representations of changes in the human body caused by a disease or injury, or an effect of the medication on the human body or its parts.

In the following section we will present the results of the research, through which we wanted to examine the consumer's attitude towards advertising in general, and consumer's attitude towards the advertising of non-prescription medicines. We were particularly interested in proving the connection between age and education of consumers with their level of confidence in advertisement information for non-prescription medicines. Hence, we set up a hypothesis: Older and more educated consumers have less trust in the advertisement information than younger and less educated consumers. Besides, we wanted to examine whether the consumer's attitude towards advertising of non-prescription medicines differs from the attitude of doctors towards non-prescription medicines advertising. For this purpose, we set up a second hypothesis: Doctors are more critical towards the advertisements for non-prescription medicines.

# **2.3** Expenditures on advertising of medicines around the world and in Slovenia

The Institute for market and media research Mediana measured that the gross value of total advertising in Slovenia in 2012 was 649.2 million euros, i.e. 2.8 percentage points less than in 2011. In particular, according to the Mediana's director, Irena Setinšek, the gross value of the advertising pie has fallen for the first time since the survey has been conducted in Slovenia, that is, from 1994 /24/. We can say that the largest share in terms of gross value of advertising belongs to television, which with 433.7 million represents 66.8 percent of the advertising market. This was followed by spending on advertisements in print media (127.9 million or 19.7 %) and expenditure on outdoor advertising (36 million or 5.7 %). The fourth largest share of advertising space is represented by 4 % of advertising on the Internet (26.2 million euros), while expenditure on advertising on the radio accounted for 3.4 % (22.3 million euros). Expenditure on advertising in other media were negligible /25/.

ZenithOptimedia estimated that advertisement spending in 2013 achieved top \$500 billion for the first time. That's \$90 for each tracked person living in the markets. Differing from the state in Slovenia in 2012, prognosis for the rise of advertising around the world is very optimistic. Worldwide spending will rise a robust 5.3 % in 2014 and 5.8 % in 2015 and 2016, up from 3.6% in 2013. Put another way, the ad market next year will essentially match its pre-recession growth rate (5.4 % in 2007) /26/. If we look at worldwide advertisement spending by medium, we see that the internet in 2013 passed newspapers to become the world's second-largest ad medium, behind TV. The internet now captures one in five ad dollars. If we found out that the total gross value of advertising in Slovenia decreased in 2012, we cannot say this for the gross value of advertising by the pharmaceutical companies. As can be seen from the table below, the gross value of the medicine advertising in 2012 amounted to 31.69 million, an increase of 11.78 % over the previous year /27/.

Table 1: Gross value of advertising of medicinal products in Slovenia in the period from 2011 to 2013.

Medium/Year	2011	2012	2013
TV	23.034.358	23.921.438	30.048.999
printed media	4.644.159	5.566.751	6.098.384
radio	0	1.621.939	1.744.940
internet	605.710	449.751	905.667
outdoor advertising	46.678	113.124	118.533
other	0	7.985	59.871
mobile advertising	1.750	1.500	3.750
cinema	22.064	11.811	0
Total	28.354.720	31.694.298	38.980.144

As for the complete gross value of advertising in Slovenia, we can estimate that with advertising medications encompasses 77.09 % of TV advertising, which is followed by printed media (15.64 %) and radio (4.48 %). The table above also shows that the budget for advertising on the Internet in 2013 was more than doubled. This only confirms the finding of Irena Setinšek, which says that advertisers are aware that the marketing communication should adapt to changes in the market. So they should tailor their strategies, because a greater emphasis is always on the involvement of consumers and two-way communication /28/.

When we analysed the expenditure on medicine advertising by the manufacturers, we found out that the most financial funds for advertising in Slovenia spends the company Lek, d. d. (14.12 % of expenditure for medicine advertising or 5.50 million), which is followed by Krka, d. d., with 4.33 million (11.13 %) and Bayer with 3.82 million (9.79 %). It is necessary to say that more funds for advertisements than Bayer is spent by the company Farmicom that markets the brand SENSILAB. This company spends over 3.84 million euros /29/. As in the case of Slovenia, similarly also applies to the world. According to Nielsen, the pharmaceutical industry's spending on DTC advertising via "measured media" increased by nearly 10 % in 2013 vs. 2012 /30/. In the table below can we see that ad spending on internet and in newspapers decreased and that the television took nearly 58% of the market.

Medium	2011	2012	2013	2013 vs. 2012	2013 vs. 2011
TV	1.852.100.00	2.166.900.000	2.481.700.000	14.53 %	33.99 %
1 V	1.052.100.00		2.401.700.000		
Magazines	943.400.000	1.014.600.000	1.065.800.000	7.02 %	15.09 %
Newspapers	235.400.000	192.300.000	149.200.000	-22.41 %	-36.62 %
Internet	77.000.000	68.400.000	59.800.000	-12.57 %	-22.34 %
Radio	21.900.000	23.100.000	24.300.000	5.19 %	10.96 %
Outdoor	2.200.000	3.000.000	3.800.000	26.67 %	72.73 %
TOTAL	3.132.000.000	3.468.300.000	3.804.600.000	9.70 %	21.48 %

Table 2: DTC Spending by Medium, 2001 through 2013 (\$)

Source: Mack, J. (2014). Pharma Promotional Spending in 2013: Professional Detailing, eDetailing, DTC Advertising, Professional Meetings. *Journal Advertising*, Vol.3, No. 5; p. 3.

At this point can we say that on the DTC side, the Top 20 (the 20 pharma companies that spent the most on total promotion) spent 3.2 billion dollars, which is about 85 % of the total 2013 DTC.

If on one hand we can be optimistic that the market is growing and thus consumers receive information about new medicines, on the other hand we must worry about the fact that the average pharmaceutical company spends almost twice as much in advertising as they do during research and development. To put the colossal nature of pharmaceutical marketing in to perspective, in 2000 the pharmaceutical giant Merk & Co. spent more than 160 million dollars advertising their anti-inflammatory drug Vioxx. In comparison, Pepsi spent 125 million dollars that year and Budweiser, in total spent 146 million dollars /31/. What kind of attitude towards medicine advertising have consumers in Slovenia represent the results of our research.

## 3 Methodology

A lot has been written on advertising in terms of marketing and marketing communication, but there is slightly less literature on medication advertising, being especially true for Slovenia. Review of the existing professional and scientific literature was made using different databases (Emerald, ProQuest) and COBIB.SI (Mutual bibliographic catalogue database). The law regularisation has been introduced with the help of applicable laws. For the empirical part we used a nonexperimental, quantitative research method.

#### 3.1 Description of the research instrument

The data were collected by the survey. As a research instrument we used a structured question-

naire in a form of an online survey, which was conducted by using the portal www.1ka.si. Mainly the closed questions were used, although the respondents also had the option to write an individual opinion on specific topics at some questions. This means that we used semi-open questions too. The questions were designed on a basis of the reviewed literature and the current situation in Slovenia. Furthermore, the questionnaire consisted of three sets. In the first part, the questions were related to the demographic characteristics of the respondents. We were interested in the consumers' gender, age, region of residence and education. When we interviewed the physicians, we were interested in their gender, years of service, the work region and their position of employment. In the second part of our questionnaire, both groups of respondents were asked about their attitudes towards advertising in general. In the final, third section, the attitude of both groups of respondents to the advertising of nonprescription medicines (sometimes called an overthe-counter, or OTC medicine) was verified by using two types of questions, namely /32/:

- questions for opinion measurement by using a simple scale (yes, no, I do not know) and summary scales, scales known as the Likert scale (1 - strongly disagree, 2 - disagree, 3 not even agree nor disagree, 4 - agree, 5 completely agree),
- questions in the form of lists, which the respondents chose the statement from

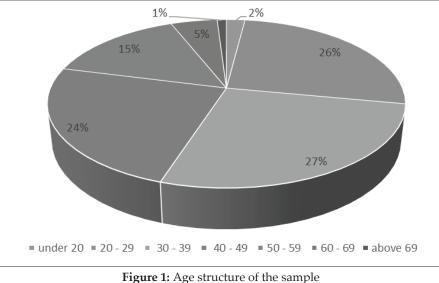
Cronbach's coefficient alpha for the set of arguments, where both groups of respondents were asked about their attitudes towards advertising in general is 0.802 (exemplary reliability). Cronbach's coefficient alpha for a set of arguments, where the attitude of both groups of respondents to the advertising of non-prescription medicines was presented, is 0.664 (remarkable reliability). This means that the measuring instrument has reached the level of reliability for the use of the results /33/.

#### 3.2 Description of samples

For the purpose of research, we decided for an accidental sampling, which is one form of nonprobability sampling. It is very widespread in practice, since such samples are much cheaper and allow faster implementation. It is assumed that our estimates do not often differ from the estimates of probability samples /34/, however, the fact is that this type of sampling does not indicate the accuracy of model estimates and performs the related procedures of hypothesis testing characteristics of the population and determining the confidence of model estimates /35/. Accidental sampling, one of the most simple forms of nonprobability sampling /36/, based on the selection of sample units that are easiest to reach. In this context, the possibility of representativeness of the sample (in this case) is low /37/, so the results of such surveys are risky used to draw conclusions about the entire population, since in such samples exist a substantial likelihood that there will be a bias regarding information /38/. Undoubtedly, the results obtained can be an indicator of consumers and physicians attitudes to advertising in general and to advertising of nonprescription medicines.

#### 3.2.1 Presentation of a sample of consumers

The study involved 995 respondents, of whom 71 % were women (706 persons). The age structure of the sample is shown in the graph below.



igure 1: Age structure of the sampl Source: Authors contribution

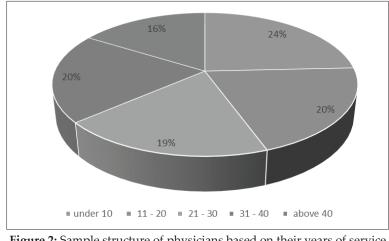
As can be seen the most or 27 % of respondents was aged between 30 and 39 years, closely followed by the aged 20 to 29 years (26 % of respondents) and from 40 to 49 years (24 % of respondents). There were 6 % of respondents more than 50 years old. People in the sample came from all parts of Slovenia (by statistical regions), the majority (42 %), was from the south-east Slovenia, 27 % of respondents were from the central Slovenia region, 7 % from Spodnjeposavska region and 6 % from Podravska region. Other regions were represented by 5 % or less of respondents.

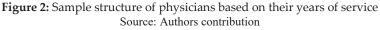
Respondents also differed by their educational level. Namely, 31 % of respondents had completed four years of secondary school, followed by the

respondents with completed high school or the first Bologna cycle (30 % of respondents), completed university studies or the second degree Bologna cycle had 18 % of respondents. 3 % of people from the sample completed a vocational three-year high school, Master of Science degree and doctoral studies. Merely 1 % of respondents finished only primary education or less.

## 3.2.2 Presentation of the sample of physicians

The sample of physicians in the research involved 104 respondents, of which 66.34 % were women (69 persons). Regardless of the gender, the sample of the respondents in relation to their years of service varied, as shown in the graph below.





As we can see, most of the respondents have had 10 years of service (24 %), 16 % of respondents, the lowest percentage, had more than 40 years of service. The physicians came from all parts of Slovenia, most of them, namely 30 %, were from Jugovzhodna Slovenia region, 28 % of respondents were from Osrednjeslovenska region, 8 % from Savinjska and Gorenjska region and 6 % from Podravska and Obalno-kraška region. Other regions were represented by 5 % or less of the respondents. When we look at the sample structure according to their position of employment, we find that 66 % of the respondents were employed in public health centres and 22 % in hospitals. In the sample 8 % of respondents had a private concession too. 8 % of respondents mentioned the other forms of employment, such as: pharmaceutical company, private practice, public tertiary health institution, etc.

# 3.3 Description of the research conducted and data processing / Procedures and statistical methods

The survey was conducted among residents of Slovenia. According to the fact that we wanted to include as many units with different characteristics as possible in our study, we decided for increasing sampling /39/, which is sometimes referred to as the "chain sampling" /40/ or the "snowball sampling". We provided the online survey URL link via e-mail personal database of

addressees, where they were asked to forward the link to their contacts, once they are finished. In addition, we published a survey on various social networks (Facebook, Twitter, etc.), where individuals shared the survey on. The survey was conducted from April 1 to May 9, 2014. Participation in the survey was voluntary, all respondents were guaranteed anonymity. For surveying physicians we had the assistance of the Medical Chamber of Slovenia, who included in the URL link to our survey in their online publication Bilten ZZS, namely, in Bilten ZZS no. 278 (13 March 2014), Bilten ZZS no. 279 (20 March 2014) and in Bilten ZZS no. 282 (10 April 2014). The newsletter was sent to 7,395 e-mail addresses. The data obtained using a questionnaire, were processed by a computer program Microsoft Excel for Windows and IBM SPSS Statistics 21. The results are presented on the basis of the average values and standard deviations. Comparison between the two groups of respondents was done by using ttest.

#### 4 **Results of the research**

Nowadays not a day goes by that we do not encounter advertisements in all media around us, no matter how we want to avoid them or how we want to gain new information. In the table below, we can see how consumers and physicians perceive the advertising in general.

	Cons	umers	Physicians		
Statement	$\bar{x}$	SD	$\bar{x}$	SD	
Companies encourage consumers to buy more than they really need.	4,5	0,68	4,5	0,69	
Despite the massive advertising it is still difficult to know which brand is better.	4,3	0,75	4,3	0,74	
Advertisers should be more responsible in their adverts.	4,3	0,77	4,4	0,79	
Advertising and promotion expenses unnecessarily raise the price paid by consumers.	4,0	0,93	3,9	0,93	
Advertising misleads people to spend their money unwisely.	4,0	0,91	3,9	0,86	
Most adverts serve to seduce and not to inform the consumers.	4,0	0,93	4,0	0,83	

Table 3: Attitudes of respondents to advertising in gene	eral
--	------

Source: Authors contribution

We can see that respondents of both groups mostly agree with the statement that with the adverts companies encourage consumers to buy more than they really need ( $x^{-}$  = 4.5). At the same time they also believe that despite the multitude of adverts, it is very difficult to know which brand is the best  $(x^{-} = 4.3)$  and that advertisers should be more responsible in their adverts ( $x^{-}$  = 4.3; SD = 0.77 or.  $x^{-} = 4.4$ , SD = 0.79). In the second set of questions, we asked both groups of respondents about their relation to the advertising of nonprescription medicine. Let us mention that 99 % of the respondents have already bought a nonprescription medicine, namely 96 % of the respondents spends on average 30 euros per month, and 3 % spend from 30 to 60 euros per month for buying non-prescription medicines. The survey also included consumers that spend over 90 euros per month for the medicines. Despite the fact that the mentioned amounts are small, we should note that these are average monthly expenditures, which means that 96 % of the respondents spend up to 360 euros per month for non-prescription medicines on the annual level. This, however, is

quite a large amount, of which the advertisers are well aware, because the expenditures for nonprescription medicines, despite the crisis, do not fall significantly. Nonetheless, consumers on average do not trust advertisement information on non-prescription medicines. Based on the results, we found out that the average level of confidence in such information is just 2.6 (according to the 5step Likert scale). Consumers much more trust physicians and pharmacists in a pharmacy (x<sup>-</sup> = 4.00), scientific and professional books ( $x^{-} = 3.9$ ) and they also trust people with a similar disease  $(x^{-} = 3.8)$ . The correlation matrix (Table 4) shows that the variables trust in advertisements for nonprescription medicine and completed level of education are connected very weakly. With value of significance p = 0.004 we can say that a linear relationship exists also in the population. Therefore, it is recognized that consumers with higher education confide in advertisements for nonless prescription medicines. It can also be claimed that the older population trusts the advertisements less than the younger one (p = 0.023).

**Table 4:** Correlation Matrix: Pearson's correlation coefficient

 Correlations

			Trust in adver-	Education	Age
			tisiments	level	
-	-	Correlation Coefficient	1,000	-,096**	-,076*
	Trust in adver- tisiments	Sig. (2-tailed)		,004	,023
		Ν	888	886	887
Spearman's rho	arman's rho	Correlation Coefficient	-,096**	1,000	,170**
	Education level	Sig. (2-tailed)	,004		,000
		Ν	886	963	962
	Age	Correlation Coefficient	-,076*	,170**	1,000

Sig. (2-tailed)	,023	,000		
Ν	887	962	991	

\*\*. Correlation is significant at the 0.01 level (2-tailed).

\*. Correlation is significant at the 0.05 level (2-tailed).

In continuing the research we studied the attitude of consumers towards advertisements for nonprescription medicines more precisely. Namely, the respondents marked to what extent they agree with individual statement on a 5-point scale (Table 5). These same statements were also evaluated by physicians, since we also wanted to examine their attitude towards the advertising of nonprescription medicines.

Table 5: Agreement with statements about advertisements for non-prescript	tion medicines
	tion inconcinentes

	Const	umers	Physicians	
Statements	x	SD	x	SD
Medicine advertising should give more information about the risks and / or side effects.	4,2	0,80	4,2	0,78
Medicine advertising should give more information about the benefits of taking them.	3,8	0,84	3,5	0,93
Medicine advertising represents medications better than they actually are.	3,8	0,99	4,1	0,77
Medicine advertising informs the consumer about new medications.	3,6	0,82	3,5	0,93
Medicine advertising is responsible.	3,4	1,17	3,2	1,19
Medicine advertising helps people to make better decisions in relation to their health.	3,0	0,92	2,7	0,94
Medicine advertising is, in my opinion, useful.	3	0,93	2,9	0,89
I believe that only medicines that are safe to use are advertised.	2,7	1,06	2,5	0,95
I trust the information in the advertisements.	2,5	0,86	2,3	0,8

Source: Authors contribution

From the table above it is obvious that no matter whom we interviewed, on average, all mostly agree with the statement that medicine advertising should give more information about the risks and / or side effects ( $x^{-}$  = 4.2) and that the advertising represents medications better than they actually are (consumers:  $x^{-} = 3.8$ ; physicians:  $x^{-} = 4.1$ ). Despite the mentioned shortcomings of the adverts, a closer look at the results of the consumers' survey shows that 50 % consumers agree or totally agree with the statement that the medicine advertising is responsible. However, only 32 % of the respondents expresses agreement with the statement that the medicine advertising is useful. At the same time, it is also true that there is only 24 % of the respondents having the opposite opinion. The remaining consumers were not able to identify with the addressed problem. Even smaller amount of physicians believe in the usefulness of medicine advertising (22 % of the respondents). They are also less confident that the medicine advertising is responsible. There is only 42 % of the respondents who totally agrees with the fact. ISSN 1330-0067

Therefore, it is not surprising that 81 % of the respondents believe that medicine advertisements represent medications better than they really are. An even greater proportion (85 % of the respondents) believe that adverts should contain more information about the side effects of the medication advertised.

The t-test comparison method was used in the following part of our study. Comparing the agreement with statements about advertising of non-prescription medicines, we used two groups of respondents. We found out that there are statistically significant differences between the two groups of respondents in their statements:

- Medicine advertising helps people make better decisions in relation to health. (*t* = 2.745; *p* = 0.006);
- Medicine advertising should give more information about the benefits of taking them. (*t* = 3.492; *p* = 0.001);

178

dont Commiss Test

Medicine advertising represents medications better than actually are. (*t* = -2.427; *p* = 0.017).

Based on the t-test, we can conclude that doctors are more critical to the advertising of nonprescription medicines as the consumers.

		noepeno	ent Sample	siest						
		Levene's Equality of V				ы	test for Equality	ofMeans		
		F				Sig. (2-	Mean	Std. Error	95% Confidence Interva of the Difference	
			Sig.		tailed)	Difference	Difference	Lower	Upper	
Medicine advertising informs the	iqual variances assumed	,005	,942	-,186	872	,853	-,017	,093	-,199	,165
consumer about new medications.	iqual variances not assumed			-,183	105,173	,855	-,017	.094	-,204	,169
Medicine advertising helps people to make	qual variances assumed	2,491	,115	2,745	878	,006	,288	,105	.082	,494
better decisions in relation to their health.	qual variances not assumed			2,703	103,515	,008	,288	,107	,077	,499
Medicine advertising should give more	qual variances assumed	,068	,795	1,426	881	.154	,189	,132	-,071	,448
information about the risks and / or side effects.	qual variances not assumed		a - 1921 - Sa	1,411	105,156	,161	,189	,134	-,076	,454
I believe that only medicines that are	Equal variances assumed	2,442	,118	1,690	878	,091	,200	,118	-,032	,432
safe to use are advertised.	Equal variances not assumed	10.00		1,840	110,703	,068	,200	,109	-,015	,415
Medicine advertising should give more information	iqual variances assumed	,063	,957	-,116	880	,908	-,010	,091	-,188	,167
about the risks and / or side effects.	Equal variances not assumed		1.00	-,118	105,317	,906	-,010	,089	-,186	,165
Medicine advertising should give more	Equal variances assumed	6,243	,013	3,815	878	,000	,368	,097	,179	,558
information about the benefits of taking them,	Equal variances not assumed		- 67 - L	3,492	98,965	,001	,368	,105	,159	,578
Vedicine advertising represents medications	Equal variances assumed	8,361	,004	-1,985	873	.048	-,217	.110	-,432	-,002
setter than they actually are.	Equal variances not assumed			-2,427	119,947	.017	-,217	,090	-,395	-,040
I trust the information in the	qual variances assumed	,896	,344	1,377	879	.169	,133	,096	-,056	,321
advertisements.	Equal variances not assumed			1,449	108,523	,150	,133	,091	-,049	,314
Medicine advertising is, in	Equal variances assumed	,036	.849	1,566	877	,118	,163	,104	-,041	,367
my opinion, useful.	Equal variances not assumed		· · · · · · · · · · · · · · · · · · ·	1,621	107,664	.108	.163	,101	-,036	,362

#### Table 6: T-test

#### 6 Discussion

By considering the theoretical definitions and practical knowledge about the extent of expenses on advertising, we found out that the medicine advertising is a running business. We know that advertising creates awareness of non-prescription medicines and helps consumers in their search of products they need /41/. In this study we were interested in whether consumers trust the information in medicine advertisements and which demographic variabl....ect the confidence. With this purpose, the respondents were first asked about their view on advertising in general. The study showed that both groups of respondents consumers and physicians – primarily understand advertisements as an incentive to buy more than they really need. At the same point, they draw attention to the fact that despite the amount of adverts, it is difficult to assess which brand is better. The lack of information in adverts is criticised by others too /42/. On the other side, we can trace the adverts, which are greatly exaggerating. Thus, Ule and Kline /43/ argue that the market advertising is not the primary information regarding the products, but a production of social metaphors, indicating the social context of the use of objects and showing the pleasure of their use. Thus, the findings of our respondents that the adverts are primarily serving as seduction and not information are correct. According on the mentioned facts Ries and Ries /44/ argue that new

brands cannot be enforced with advertising, since they would use their authenticity. Leaving the consumer to believe that the information is onesided and that adverts rarely mention all things that are needed. Consumers also believe that adverts do not present the possibility of choice and are often even misleading - advertising being a smug voice of someone who wants to sell something. Both groups of the respondents also felt that advertising and promotion costs unnecessarily raise the price. Although advertising should be an indicator of economic development /45/, the opponents of advertising argue that advertising costs set the price of goods and services higher. Advertisements also contribute to faster outdating of products and promote consumerism, because they promote the need for products we do not need /46/. The results of this year's survey are very similar to results from 2009, when we did a survey among the postgraduate students of the Faculty of Economics in Ljubljana and students of the Faculty of Social Sciences, on study programmes that were related to marketing. In this case too, the respondents, on average mostly agreed with the statement that with the adverts companies encourage consumers to buy more than they really need ( $x^-$  = 4.11, SD = 0.96). With a high average level of agreement they evaluated the statement that despite the multitude of adverts, it is very difficult to know which brand is the best ( $x^{-}$  = 3.95, SD = 0.98), and that advertisers should be more responsible ( $x^{-}$  = 4.10, SD = 0.87). If we compare

the results of both research for the remaining statements, we see that the respondents from 2009 on the average agreed with them less. On the average, again, they mostly agreed with the statement that most adverts serve to seduce and not to inform the consumers ( $x^{-}$  = 3.9, SD = 1.15). The statement that advertising misleads people to spend their money unwisely  $(x^- = 2.81, SD = 1.31)$ , and that advertising and promotion costs unnecessarily raise the price to be paid by consumers (x<sup>-</sup> = 2.73, SD = 1.37) /47/ was on average less agreed with as well. In our opinion, the reason for difference in the perception of advertising is the fact that in 2009, we have surveyed people who were more educated than the average consumer (postgraduate students prior to the Bologna process), and at the same time the fact that they were also students of marketing communication or economy. They saw the advertising as an important tool to ensure the success of a company in the market  $(x^{-} = 3.36, SD = 1.10)$ . Depending on their current or future field of work, they did not understand advertising as an unnecessary expense. It was also reasonable for them to perceive adverts as a source of information for the consumer and not as a deception. Furthermore, we investigated to what extent the consumers trust the information in advertisements for non-prescription medicines. We found out that on average, consumers do not trust these information. In connection to medicines, they primarily trust their doctor, pharmacist in a pharmacy, scientific and professional books. This is also true for all other purchases where the consumer is very much involved in the purchase, but they do not have enough experience or knowledge of this product /48/. The consumer is aware that the source of information will not have any benefits in case of transaction, which influences their poor knowledge /49/. Perception of adverts is also influenced by demographic variables of the respondents. It is concluded that women, elderly and more educated people are more involved in treatment /50/. Using the statistical tests, we checked if confidence in advertisements for medicines is affected by gender, age and education. We found out that older and more educated consumers do not trust the content of advertisements for medicines as much as their younger and less educated colleagues do. The first hypothesis was therefore confirmed. However, gender differences were not found. Even according to the other studies, the possibility of advert persuasion on the individual's behaviour should

and authoritarianism. He notes that more intelligent people are, generally less vulnerable they are to the persuasive influence in comparison with the less intelligent people. This would be the result of a higher level of criticism, a greater capacity for rational judgment and being better informed. At the same time, he adds, that they may come under the influence of persuasion sooner when it comes to complex messages, because they better understand the advertisements /53/. In the last part of the study we compared the being-infavour of medicine advertising between consumers and doctors. No matter which group we asked, everyone mostly agreed that adverts for medicines should give more information on the risks and / or side effects, and that, consequently, medicines are presented way better than they really are. Besides, in their opinion, advertisements should contain more information about the benefits of taking them. Disrespecting the results obtained, we must face the fact that the primary purpose of medicine advertising is not to inform, but influence the preferences of the consumer to the brand /54/. What is more, the quality of information is questionable, as well as the ability of consumers to understand the adverts. According to the survey, 61 % of the respondents were confused about the pros and cons of the advertised medications /55/. Researchers also suggest that adverts only describe the benefits of the product and disguise the possible risks and side effects /56/. By doing so, it may happen that consumers start to believe that advertising of medicinal products is more controlled than it actually is, leading to overestimation of safety. According to researches, consumers are less in favour of advertising medicinal products as advertising in gen-Coden: IORME7

be influenced by gender. It has been recognized

that women should be easier to convince than

men. But these differences are expected to be minimal /51/. Regarding the age, McGruire states that

the most susceptible to persuasion are middle-

aged people, and the most suggestible are children /52/. Children influence their parents' deci-

sions (as much as 89 % of Slovene parents fulfil their children's wishes, so the only right thing is

that children are not included in in direct advertising). Notwithstanding this, we know that the

ads are a running business. It is interesting to note McGuire (1985), who argues that the most adver-

tising-susceptible are consumers who have average values of certain personality variables, such as

intelligence, self-esteem, age, gender, dogmatism

eral, although at the same time less sceptical about advertising its content /57/. This could result in an increased trust in medicines being advertised /58/. However, our study showed that consumers feel that advertisements for medicines help people to make better decisions in relation to health. This was also evidenced by other researches, showing that adverts empower the consumers /59/. As a useful source of health-related information, advertisements were considered also by Diehl et al. /60/. Similar was found out by Handlin too /61/. He believes that advertisements for medicines allow consumers to have a greater involvement in health care. The usefulness of advertising was reported by An too. She found out, that adverts make health problems more generally known and visible /62/, which may lead to the discovery of potential disease at an early stage and thus avoid complications and hospitalization /63/.

Others even believe that advertising of nonprescription medicines has a number of positive benefits for public health in general, the marketplace, and the individual patient. Research shows that advertising of non-prescription medicines does not lead to growth in consumption /64/. Besides all this, we must not ignore the fact, that consumers do not get enough information for selfdiagnosis and / or selecting appropriate treatment /65/. Advertisements for medications are rich in information but there is a problem of their presentation and further understanding /66/. So it is not surprising that doctors are less favourable to advertising non-prescription medicines than consumers. The doctors are more critical to the content of adverts as well. Regardless of the fact that within the EU the manufacturer of medicines shall ensure that information to the public is presented objectively and is not misleading /67/.

## 7 Conclusion

With the article we have proved that studying the medicinal advertising area is interesting and rather necessary. With this research, we clearly demonstrated that the consumers trust in the information about medicines in advertisements is low. They trust their physicians and pharmacists more. We also found out that the physicians are more critical to this kind of advertising. Regardless of the findings, we must be aware of the fact that the importance of advertising in the field of medicines will be growing and the trend towards

ISSN 1330-0067

changing the field of interest will be growing too. So far, in Slovenia only non-prescription medicines may be advertised. What the future will bring depends on the "negotiating" power of all market participants.

Researching the attitude towards the advertising of medicines could be an interesting further research topic in Slovenia. A survey among physicians could be repeated, because this sample was relatively small. In addition, the attitude of pharmacists in pharmacies towards the advertising of medicines could be examined.

#### Notes

- /1/ Schiffman, L. G., Kanuk, L. & Hansen, H. (2008). Consumer Behaviour: A European Outlook. Harlow: FT Pretince Hall; p. 285.
- /2/ Kotler, P. (2004). Management trženja. Ljubljana: GV Založba; p. 16.
- /3/ Belch, E. & Belch, M. A. (1999). Advertising and Promotion: An Integrated Marketing Communications Perspective. Boston (Mas.): Irwin/McGraw Hill; p. 13.
- /4/ Lamb W. C., Hair, F. J. & McDaniel, C. (2009). Essentiala of Marketing. Mason: South-Western; p. 407.
- /5/ Ladeira, W. J. et al. (2011). Drug prescription practices in Brazil: a structural equation model. International Journal of Pharmaceutical and Healthcare Marketing, Vol. 5, No. 4; p. 263.
- /6/ Kalyanaram, G. K. (2009). The endogenous modeling of the effect of direct-to-consumer advertising in prescription drugs. International Journal of Pharmaceutical and Healthcare Marketing, 3, vol. 2, p. 36.
- /7/ Kotler, P. (2004). Management trženja. Ljubljana: GV Založba; p. 590.
- /8/ Arens, F. W. (2006). Contemporary advertising. Boston (Mass.): McGraw-Hill; p. 14.
- /9/ Clow, K. in Baack, D. (2007). Integrated Advertising, Promotion, and Marketing Communications. Upper Saddle River (N.J.): Pearson Prentice; p. 164
- /10/ Goldsmith, E. B. (2009). Consumer Economics: Issues and Behaviors. New Jersey: Pearson Education; p. 202.
- /11/ Belch, E. & Belch, M. A. (1999). Advertising and Promotion: An Integrated Marketing Communications Perspective. Boston (Mas.): Irwin/McGraw Hill; p. 14.
- /12/ Diehl, S. et al. (2008). Consumer responses towards non-prescription and prescription drug advertising in the US and Germany They don't really like it, but they do believe it. International Journal of Advertising, 27, vol. 1, p. 100.
- /13/ Diehl, S. et al. (2008). Consumer responses towards non-prescription and prescription drug advertising in the US and Germany They don't really like

it, but they do believe it. International Journal of Advertising, 27, vol. 1, p. 104.

- /14/ Angell, M. (2008). Resnica o farmacevtskih podjetjih. Ljubljana: Krtina; pp. 135–138, 256.
- /15/ Rehne, J. in Møldrup, C. (2008). Danes' awareness of and attitude towards direct-to-consumer advertising (DTC-A) of prescription drugs: A quantitative survey of 3,000 respondents. Journal of Medical Marketing, 8, vol. 1, p. 31.
- /16/ Diehl, S. et al. (2008). Consumer responses towards non-prescription and prescription drug advertising in the US and Germany They don't really like it, but they do believe it. International Journal of Advertising, 27, vol. 1, p. 100.
- /17/ Advertising of nonprescription medicines to the public. A significant contributor to healthcare. (2008). Ferney-Voltaire: The World Self-Medication Industry; p. 19.
- /18/ Zakona o zdravilih. (2014). (Uradni list Republike Slovenije vol. 17/20014.
- /19/ Pravilnik o oglaševanju zdravil. (2010). Uradni list Republike Slovenije No. 105/2008; Uradni list Republike Slovenije vol. 105/2010.
- /20/ Pravilnik o oglaševanju zdravil. (2010). Uradni list Republike Slovenije No. 105/2008.
- /21/ Pravilnik o oglaševanju zdravil. (2010). Uradni list Republike Slovenije No. 105/2008.
- /22/ Advertising of nonprescription medicines to the public. A significant contributor to healthcare. (2008). Ferney-Voltaire: The World Self-Medication Industry; pp. 8, 10.
- /23/ Zakona o zdravilih. (2014). Uradni list Republike Slovenije No. 17/20014.
- /24/ Petrov, S. (2013). Lansko oglaševanje upadlo tudi bruto. Source: http://www.finance.si/8331647/ Lansko-ogla%C5%A1evanje-upadlo-tudibruto?metered=yes&sid=382477054; 23.01.2013.
- /25/ Ujčič Zrimšek, M. (2013). Bruto vrednost oglaševanja v 2012 je manjša kot leto prej. Source: http://www.marketingmagazin.si/novice/mmarket ing/9447/bruto-vrednost-oglasevanja-v-2012-jemanjsa-kot-leto-prej, 25.01.2013.
- /26/ Johnson, B. (2013). 10 Things You Should Know About the Global Ad Market. What's The World's Second-Largest Ad Medium? Hint: You're Using It Right Now. Source: http://adage.com/article/global-news/10-thingsglobal-ad-market/245572/; 8 December 2013.
- /27/ Mediana internal data, 2014.
- /28/ Ujčič Zrimšek, M. (2013). Bruto vrednost oglaševanja v 2012 je manjša kot leto prej. Source: http://www.marketingmagazin.si/novice/mmarket ing/9447/bruto-vrednost-oglasevanja-v-2012-jemanjsa-kot-leto-prej; 25 January 2013.
- /29/ Mediana internal data, 2014.
- /30/ Mack, J. (2014). Pharma Promotional Spending in 2013: Professional Detailing, eDetailing, DTC Advertising, Professional Meetings. Journal Advertising, Vol.3, No. 5; p. 3.

- /31/ Exploring Doctor Kickbacks in the Pharmaceutical Industry; 19. april 2014, https://www.ilawsuit.com/exploring-doctor-kickbacks-in-thepharmaceutical-industry/.
- /32/ Bregar, L., Ograjenšek, I. & Bavdaž, M. (2005), Metode raziskovalnega dela za ekonomiste: izbrane teme. Ljubljana: Ekonomska fakulteta; pp. 86–109.
- /33/ Ferligoj, A., Leskošek, K. & Kogovšek, T. (1995). Zanesljivost in veljavnost merjenja. Ljubljana: Fakulteta za družbene vede; p. 157.
- /34/ Kalton, G. & Vehovar, V. (2001). Vzorčenje v anketah. Ljubljana: Fakulteta za družbene vede; p. 169.
- /35/ Bregar, L., Ograjenšek, I. & Bavdaž, M. (2005). Metode raziskovalnega dela za ekonomiste: izbrane teme. Ljubljana: Ekonomska fakulteta; pp. 43, 47.
- /36/ Kalton, G. & Vehovar, V. (2001). Vzorčenje v anketah. Ljubljana: Fakulteta za družbene vede; p. 169.
- /37/ Bregar, L., Ograjenšek, I. & Bavdaž, M. (2005). Metode raziskovalnega dela za ekonomiste: izbrane teme. Ljubljana: Ekonomska fakulteta; pp. 44–45.
- /38/ Bregar, L., Ograjenšek, I. & Bavdaž, M. (2005). Metode raziskovalnega dela za ekonomiste: izbrane teme. Ljubljana: Ekonomska fakulteta; pp. 170.
- /39/ Dimovski, V., Penger, S. & Škerlavaj, S. (2005). Metode raziskovalnega dela. 2. del. Ljubljana: Ekonomska fakulteta; p. 150.
- /40/ Bregar, L., Ograjenšek, I. & Bavdaž, M. (2005). Metode raziskovalnega dela za ekonomiste: izbrane teme. Ljubljana: Ekonomska fakulteta; pp. 44–45.
- /41/ Advertising of nonprescription medicines to the public. A significant contributor to healthcare. (2008). Ferney-Voltaire: The World Self-Medication Industry; p. 2.
- /42/ Habjanič, D. & Ušaj, T. (2000). Osnove trženja. Ljubljana: I&S Aladin; p. 14.
- /43/ Ule, M. & Kline, M. (1996). Psihologija tržnega komuniciranja. Ljubljana: Fakulteta za družbene vede; p. 258.
- /44/ Ries, A. & Ries, L. (2003). Zaton oglaševanja in vzpon PR. Ljubljana: GV Založba; pp. 12, 17, 28, 229.
- /45/ Ule, M. & Kline, M. (1996). Psihologija tržnega komuniciranja. Ljubljana: Fakulteta za družbene vede; p. 234.
- /46/ Belch, E. & Belch, M. A. (1999). Advertising and Promotion: An Integrated Marketing Communications Perspective. Boston (Mas.): Irwin/McGraw Hill; p. 686.
- /47/ Grivec, M. (2009). Tržno komuniciranje in etično sporna dejanja ponudnikov na trgu. Magistrsko delo. Ljubljana: Ekonomska fakulteta, p. 85.
- /48/ Ule, M. & Kline, M. (1996). Psihologija tržnega komuniciranja. Ljubljana: Fakulteta za družbene vede; p. 235.

- /49/ Schiffman, L. G., Kanuk, L. & Hansen, H. (2008). Consumer Behaviour: A European Outlook. Harlow: FT Pretince Hall; p. 286.
- /50/ An, S. (2008). Antidepressant Direct-to-Consumer Advertising and Social Perception of the Prevalence of Depression: Application of the Availability Heuristic. Health Communication, No. 23, p. 501.
- /51/ Ule, M. & Kline, M. (1996). Psihologija tržnega komuniciranja. Ljubljana: Fakulteta za družbene vede; p. 116.
- /52/ Ule, M. & Kline, M. (1996). Psihologija tržnega komuniciranja. Ljubljana: Fakulteta za družbene vede; p. 116.
- /53/ Ule, M. & Kline, M. (1996). Psihologija tržnega komuniciranja. Ljubljana: Fakulteta za družbene vede; p. 115.
- /54/ Diehl, S. et al. (2008). Consumer responses towards non-prescription and prescription drug advertising in the US and Germany They don't really like it, but they do believe it. International Journal of Advertising, Vol. 27, No. 1, pp. 115–120.
- /55/ Diehl, S. et al. (2008). Consumer responses towards non-prescription and prescription drug advertising in the US and Germany They don't really like it, but they do believe it. International Journal of Advertising, Vol. 27, No. 1, p. 110.
- /56/ Diehl, S. et al. (2008). Consumer responses towards non-prescription and prescription drug advertising in the US and Germany They don't really like it, but they do believe it. International Journal of Advertising, Vol. 27, No. 1, p. 104.
- /57/ Diehl, S. et al. (2008). Consumer responses towards non-prescription and prescription drug advertising in the US and Germany They don't really like it, but they do believe it. International Journal of Advertising, Vol. 27, No. 1, p. 99.
- /58/ An, S. (2008). Antidepressant Direct-to-Consumer Advertising and Social Perception of the Prevalence of Depression: Application of the Availability Heuristic. Health Communication, No. 23, p. 504.
- /59/ Mintzes, B. et al. (2003). How does direct-toconsumer advertising (DTCA) affect prescribing? A survey in primary care environments with and without legal DTCA. Canadian Medical Association or its licensors, Vol. 169, No. 5, pp. 405–407.
- /60/ Diehl, S. et al. (2008). Consumer responses towards non-prescription and prescription drug advertising in the US and Germany They don't really like it, but they do believe it. International Journal of Advertising, Vol. 27, No. 1.
- /61/ Handlin, A. et al. (2003), DTC pharmaceutical advertising: the debate's not over. Journal of Consumer Marketing, Vol. 20, No. 3, pp. 226–227
- /62/ An, S. (2008). Antidepressant Direct-to-Consumer Advertising and Social Perception of the Prevalence of Depression: Application of the Availabil-

ity Heuristic. Health Communication, No. 23, p. 504.

- /63/ Mintzes, B. et al. (2003). How does direct-toconsumer advertising (DTCA) affect prescribing? A survey in primary care environments with and without legal DTCA. Canadian Medical Association or its licensors, Vol. 169, No. 5, pp. 411.
- /64/ Advertising of nonprescription medicines to the public. A significant contributor to healthcare. (2008). Ferney-Voltaire: The World Self-Medication Industry; pp. 10–17.
- /65/ Mintzes, B. et al. (2003). How does direct-toconsumer advertising (DTCA) affect prescribing? A survey in primary care environments with and without legal DTCA. Canadian Medical Association or its licensors, Vol. 169, No. 5, pp. 411.
- /66/ Handlin, A. et al. (2003). DTC pharmaceutical advertising: the debate's not over. Journal of Consumer Marketing, Vol. 20, No. 3, p. 227.
- /67/ Directive 2001/83/EC of the European Parliament and of the Council of 6 November 2001on the Community code relating to medicinal products for human us

#### Literature

- Advertising of nonprescription medicines to the public. A significant contributor to healthcare. (2008). Ferney-Voltaire: The World Self-Medication Industry.
- An, S. (2008). Antidepressant Direct-to-Consumer Advertising and Social Perception of the Prevalence of Depression: Application of the Availability Heuristic. *Health Communication*, No. 23, pp. 499– 505.
- 3. Angell, M. (2008). Resnica o farmacevtskih podjetjih. Ljubljana: Krtina.
- 4. Arens, F. W. (2006). Contemporary advertising. Boston (Mass.): McGraw-Hill.
- Belch, E. & Belch, M. A. (1999). Advertising and Promotion: An Integrated Marketing Communications Perspective. Boston (Mas.): Irwin/McGraw Hill.
- Bregar, L., Ograjenšek, I. & Bavdaž, M. (2005). Metode raziskovalnega dela za ekonomiste: izbrane teme. Ljubljana: Ekonomska fakulteta.
- Clow, K. in Baack, D. (2007). Integrated Advertising, Promotion, and Marketing Communications. Upper Saddle River (N.J.): Pearson Prentice.
- 8. Diehl, S. et al. (2008). Consumer responses towards non-prescription and prescription drug advertising in the US and Germany They don't really like it, but they do believe it. *International Journal of Advertising*, Vol. 27, No. 1, pp. 99–131.
- Dimovski, V., Penger, S. & Škerlavaj, S. (2005). Metode raziskovalnega dela. 2. del. Ljubljana: Ekonomska fakulteta.
- 10. Directive 2001/83/EC of the European Parliament and of the Council of 6 November 2001on the

Community code relating to medicinal products for human us; 16 November 2012.

- Ferligoj, A., LEskošek, K. & Kogovšek, T. (1995). Zanesljivost in veljavnost merjenja. Ljubljana: Fakulteta za družbene vede.
- 12. Goldsmith, E. B. (2009). Consumer Economics: Issues and Behaviors. New Jersey: Pearson Education.
- 13. Grivec, M. (2009). Tržno komuniciranje in etično sporna dejanja ponudnikov na trgu. Magistrsko delo. Ljubljana: Ekonomska fakulteta.
- 14. Habjanič, D. & Ušaj, T. (2000). Osnove trženja. Ljubljana: I&S Aladin.
- 15. Handlin, A. et al. (2003). DTC pharmaceutical advertising: the debate's not over. Journal of Consumer Marketing, Vol. 20, No. 3, pp. 227–237.
- 16. Johnson, B. (2013). 10 Things You Should Know About the Global Ad Market. What's The World's Second-Largest Ad Medium? Hint: You're Using It Right Now. Source: http://adage.com/article/global-news/10-thingsglobal-ad-market/245572/; 08.12.2013.
- 17. Kalton, G. & Vehovar, V. (2001). *Vzorčenje v anketah.* Ljubljana: Fakulteta za družbene vede.
- Kalyanaram, G. K. (2009). The endogenous modelling of the effect of direct-to-consumer advertising in prescription drugs. *International Journal of Pharmaceutical and Healthcare Marketing*, Vol. 3, No. 2, pp. 137–148.
- 19. Kotler, P. (2004). Management trženja. Ljubljana: GV Založba.
- 20. Ladeira, W. J. et al. (2011). Drug prescription practices in Brazil: a structural equation model. *International Journal of Pharmaceutical and Healthcare Marketing*, Vol. 5, No. 4; pp. 262–278.
- 21. Lamb W. C., Hair, F. J. & McDaniel, C. (2009). Essentiala of Marketing. Mason: South-Western.

- Mack, J. (2014). Pharma Promotional Spending in 2013: Professional Detailing, eDetailing, DTC Advertising, Professional Meetings. *Journal Advertising*, Vol.3, No. 5; pp. 1–6.
- 23. Mintzes, B. et al. (2003). How does direct-toconsumer advertising (DTCA) affect prescribing? A survey in primary care environments with and without legal DTCA. *Canadian Medical Association or its licensors*, Vol. 169, No. 5, pp. 405–412.
- Petrov, S. (2013). Lansko oglaševanje upadlo tudi bruto. Source: http://www.finance.si/8331647/ Lansko-ogla%C5%A1evanje-upadlo-tudibruto?metered=yes&sid=382477054; 23.01.2013.
- 25. Pravilnik o oglaševanju zdravil. (2010). Uradni list Republike Slovenije No. 105/2008.
- 26. Pravilnik o oglaševanju zdravil. (2010). Uradni list Republike Slovenije No. 105/2010.
- Rehne, J. in Møldrup, C. (2008). Danes' awareness of and attitude towards direct-to-consumer advertising (DTC-A) of prescription drugs: A quantitative survey of 3,000 respondents. *Journal of Medical Marketing*, Vol. 8, No. 1, pp. 31–38.
- 28. Ries, A. & Ries, L. (2003). Zaton oglaševanja in vzpon PR. Ljubljana: GV Založba.
- 29. Schiffman, L. G., Kanuk, L. & Hansen, H. (2008). Consumer Behaviour: A European Outlook. Harlow: FT Pretince Hall.
- Ujčič Zrimšek, M. (2013). Bruto vrednost oglaševanja v 2012 je manjša kot leto prej. Source: http://www.marketingmagazin.si/novice/mmarketi ng/9447/bruto-vrednost-oglasevanja-v-2012-jemanjsa-kot-leto-prej; 25 January 2013
- Ule, M. & Kline, M. (1996). Psihologija tržnega komuniciranja. Ljubljana: Fakulteta za družbene vede.
- 32. Zakona o zdravilih. (2014). Uradni list Republike Slovenije No. 17/20014.