

Status of the BOLD reference library of DNA barcodes of caddisflies (Insecta: Trichoptera) from the Western Balkans

LEJLA UŠANOVIĆ^{1*} DALILA DESTANOVIĆ² LEJLA LASIĆ¹ JASNA HANJALIĆ KURTOVIĆ¹ FILIPE O. COSTA^{3,4} BELMA KALAMUJIĆ STROIL¹

¹ University of Sarajevo – Institute for Genetic Engineering and Biotechnology, Sarajevo, Bosnia and Herzegovina

² University of Vienna, Faculty of Life Sciences, Vienna, Austria

³ Centre of Molecular and Environmental Biology (CBMA), University of Minho, Braga, Portugal

⁴ Institute of Science and Innovation for Bio-Sustainability (IB-S), University of Minho, Braga, Portugal

*Correspondence:

Lejla Ušanović E-mail address: lejla.usanovic@ingeb.unsa.ba

Keywords: *COI* gene; BOLD; BAGS; diversity assessment; biomonitoring; aquatic insects

Received December 23, 2022 Revised February 20, 2023 Accepted March 1, 2023

Abstract

Background and purpose: Available data in research literature suggest that the Western Balkan countries hold a rich diversity of caddisflies. Assessment and biomonitoring of such rich diversity could be facilitated through DNA-based high-throughput approaches like DNA metabarcoding that depend on the availability of comprehensive reference libraries.

Materials and methods: We assessed the status of the COI barcode sequence data for a total of 112 caddisflies species in the investigated region by determining the gaps in representative sequences in the Barcode of Life Data System (BOLD) and examining the accuracy of available records using the Barcode, Audit and Grade System (BAGS).

Results: Results revealed a considerable underrepresentation of surveyed geographic region in BOLD records for the target insect group. Moreover, the large majority of the species records were rated "discordant" (72.80% grade E), and only 15.20% were classified as "consolidated concordance or basal concordance" (3.20% grade A and 12.00% B). Approximately 3.20% of the records pertaining to species occurring in multiple BINs (Barcode Index Number) and 8.80% were poorly represented (i.e., less than three specimens, grade D). A fraction of the species graded discordant were deemed concordant after detailed inspection of individual data, decreasing by 14.07%.

Conclusions: The assessment of the current state of BOLD entries indicated that DNA barcoding is still not widely applied in Albania, Bosnia and Herzegovina, Montenegro, North Macedonia, Serbia, and Slovenia, emphasizing that Croatia has the most barcoded caddisflies species. The finding that available BOLD Trichopteran records for investigated countries were mainly graded as "discordant" indicates the need for better quality control of reference libraries.

INTRODUCTION

Countries of the Dinaric Balkan region have high biodiversity, especially regarding freshwater fauna (1,2,3,4). Many cryptic and endemic species have been reported in this region (2,5,6,7).

Balkans is recognized as one of the biodiversity hotspots of Europe and endemism globally (3). Due to the process of speciation and physical isolation, unique fauna can be found in its mountain streams, karst sources, and canyons (8). A diverse hydro network has conditioned the fauna of the Western Balkans to be especially rich in freshwater invertebrates. However, the research intensity has not been equal across all these organism groups. The most investigated group during the late 1900s was Trichoptera (caddisflies) (9,10,11,12,13,14). Entomologists are still reporting new records on this order in the Western Balkan countries. New data on larvae morphology, ecology, and distribution patterns have been found for various species (15,16,17,18,19,20,21,22,23,24). Additionally, new species are still being found (25,26) and described (2,5), as well as new subspecies (27).

Caddisflies are greatly important because of their utilization in freshwater biomonitoring. Prommi and Thani (28) showed that the number of caddisflies species correlates with the physicochemical parameters of the aquatic ecosystem. Uncovering caddisflies' biodiversity is an important prerequisite for their application in freshwater assessment and biomonitoring. In addition to the standard morphological approach, a trend of using DNA barcoding (29) as a method in aquatic biomonitoring has been increasingly growing since the late 2000s (30).

DNA barcoding (29) became one of the widely used tools in studying species biodiversity in the last decade, aiding in solving taxonomic problems and providing a new perspective to biodiversity research (31). Different databases were developed to support DNA barcode data generation, archiving, and application. The leading and most comprehensive database is the Barcode of Life Data System (BOLD), developed by the Centre for Biodiversity Genomics in Canada, containing four main modules: Data portal, Educational portal, Registry of Barcode Index Numbers (BINs), and Data collection and analysis workbench (32). Similar to National Center for Biotechnology Information (NCBI) GenBank (33), authors can directly submit data to the BOLD database. While this approach allows for uninterrupted growth of the database content, it also allows for errors or discordances due to insufficient supervision or quality control of the submitted reference dataset. Since the process largely relies on the expertise of the submitter, errors can occur at multiple points along the barcoding pipeline (34). Using such corrupted records as references in DNA barcode-based studies (e.g., environmental DNA (eDNA) or metabarcoding) may lead to recurring misidentifications (35,36,37,38) and invalid conclusions. Although metadata standards have been recommended (39), no comprehensive automated system for auditing and annotating the taxonomic consistency of the deposited DNA barcode records has been implemented. To help end-users of reference libraries to assess the taxonomic reliability of the barcode entries, Fontes et al. (40) developed the "Barcode, Audit and Grade System" (BAGS). It is an R-based application for automated auditing and annotation of DNA barcode reference libraries based on a previously proposed ranking system (41,42). It allows researchers to sort out and annotate species confidently identified with current data from ambiguous or inaccurate records that need revision, or to flag cases of suspected hidden diversity (40).

Therefore, we aimed to assess the representation of caddisflies' DNA barcodes from the Western Balkan countries in the BOLD database, assess their quality using BAGS, and inspect the potential discordances in grades assigned by BAGS.

MATERIALS AND METHODS

We mined all BOLD entries (BOLDSystems accessed on the October 28, 2022, at 16:00) for caddisfly species collected in Bosnia and Herzegovina and six other regional countries, including Croatia, Serbia, Montenegro, North Macedonia, Albania (Western Balkan countries) and Slovenia (regional, but Central European country). We used BOLD's Workbench for detailed sequence analysis that included building Neighbor-Joining (NJ) Taxon ID Tree for every country (Supplementary 2–8).

In BAGS, sequence entries from BOLD can be checked by applying a list of species provided by users or using large taxon-specific datasets composed of all available cytochrome oxidase subunit I (*COI*) barcode sequences in BOLD. With this, BAGS facilitates the audit and maintenance of reference libraries with barcodes, improving their quality.

 Table 1. Criteria for A to E grade assignment implemented in BAGS (40).

Grade	Designation	Criteria
А	Consolidated concordance	The morphospecies is assigned a unique BIN, which is also assigned uniquely to that species, plus the species has more than 10 specimens present in the library
В	Basal concordance	The morphospecies is assigned a unique BIN, which is also assigned uniquely to that species, plus the species has 10 or less specimens present in the reference library
С	Multiple BINs	The morphospecies is assigned to more than one BIN, but each of those BINs is assigned exclusively to that species
D	Insufficient data	Species is not assigned discordantly, but it has less than 3 specimens available in the reference library
Е	Discordant species assignment	Species assigned to a BIN that is assigned to more than one species.

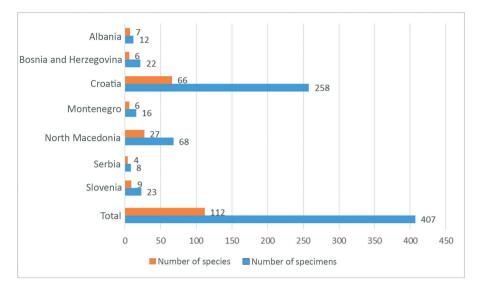


Figure 1. Number of DNA barcoded species and specimens of caddisflies collected in the Western Balkans, and their distribution per country where specimens were collected.

We tested retrieved BOLD's entries in BAGS by providing lists of 112 species characteristic for surveyed countries in the *.txt* format as an input file. Results were saved as a *.tsv* library checklist file. Furthermore, we filtered that file by location to avoid data for species found in countries that are not the focus of this study.

The BAGS annotation system assigns a grade (from A to E; Table 1) to each species entry based on the amount of sequence data for each species and the congruence between morphospecies and operational taxonomic units (OTUs) consisting of BINs (43).

To fully assess the assigned grades, it was necessary to carefully observe the NJ Taxon ID tree for every country to find a potential mismatch between species and assigned BIN (BIN oversplitting or overlumping) and the possible existence of synonymous species names. A detailed review of the trees and data obtained from BAGS may indicate discordances in the tree and any grades incorrectly assigned. Also, there could be grades that, albeit considered correctly assigned from the viewpoint of BAGS workflow, in reality, may constitute analysis artifacts (e.g., pseudo-discordances in grade E, BIN oversplitting, or overlumping).

RESULTS AND DISCUSSION

Public data showed 64,781 barcode entries for Trichoptera in the Barcode of Life Data Systems submitted from 113 countries. Of these records, 53,572 have species names and represent 5,229 species. Library checklist retrieved from BAGS showed a total of 407 specimens of caddisflies for 112 species in the analyzed region (Figure 1). Moreover, it showed minimal activity in DNA barcoding of caddisflies in Bosnia and Herzegovina and nearby countries (1-2% of described caddisflies species were barcoded in Serbia, B&H, Albania, Slovenia, Montenegro, and 9% in North Macedonia), except the Croatia where 22% of the described species were barcoded (Figure 1). This Croatian scientific contribution to uncovering caddisflies' biodiversity should encourage other Western Balkan countries to intensify DNA barcoding efforts to build a complete picture of trichopteran biodiversity. The number of DNA barcoded species per country follows the trend of specimen number per country where they were collected (Figure 1). The low proportion of sequenced species indicates that DNA barcoding is still not widely applied in Albania, Bosnia and Herzegovina, Montenegro, North Macedonia, Serbia, and Slovenia.

Grades assigned to species in each of the analyzed countries are displayed in Figure 2. The most frequent grade was consistently grade E (72.8%). Generally, grades A and C made only 3.2%, while grades B and D made 12% and 8.8%, respectively, of all analyzed species. The grade of each species individually is shown in Supplementary 1.

The detailed inspection of grouping sequences in the NJ trees (Supplementary 2–8) and data obtained from BAGS, including grades, their descriptions, and BINs, did not confirm true discordances in E-graded species from Bosnia and Herzegovina (Supplementary 2), Montenegro (Supplementary 4), and Serbia (Supplementary 6). Fontes et al. (40) noted that often species graded discordant emerge as concordant after detailed individual inspection of the data due to artifacts such as synonyms and misspelling or obvious misidentifications, contamination, or mislabeling of the records. Similar findings have been reported by Leite et al. (44) and Radulovici et al. (34) through the analyses of discordant records in a large num-

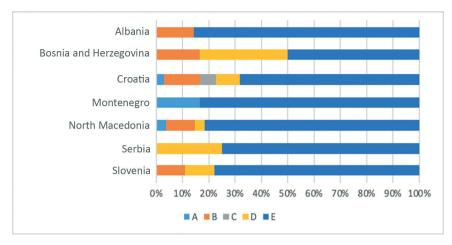


Figure 2. Attributed BAGS' grades to DNA barcode data of caddisflies species of Western Balkans

Table 2. Species/barcode discrepancies in the four countries they were found in.

Country	Species	Discrepancies	
	Drusus arbanios	Share the same BIN	
	Drusus dacothracus		
Albania	Drusus illyricus		
Albailla	Drusus pelasgus		
	Drusus juliae	Share the same BIN	
	Drusus kerek		
	Chaetopteryx rugulosa	Assigned to two different BINs	
Croatia	Micropterna sequax	Assigned to two different BINs	
	Sericostoma flavicorne	Assigned to two different BINs	
	Drusus cf. plicatus	Share the same BIN	
	Drusus discophorus	Share the same billy	
	Hydropsyche incognita	Share the same BIN	
North	Hydropsyche instabilis	Share the same birt	
Macedonia	Philopotamus montanus	Assigned to two different BINs	
	Potamophylax latipennis	Assigned to two different BINs	
Slovenia	Chaetopteryx clara	Share the same BIN	
Siovenna	Chaetopteryx goricensis	Share the same DIV	

ber of marine invertebrate species. We noticed some discordance for the other four analyzed countries (Table 2).

For Slovenia (Supplementary 7), disagreements encompass species *Chaetopteryx clara* and *C. goricensis* (non-synonymous names) sharing the same BIN, which could be a reason for grade E. Both *C. clara* and *C. goricensis* belong to C. rugulosa species group (45,46,47). Oláh et al. (46) described a new species subgroup called C. irenae that includes both of these species based on their morphological characteristics. In addition, Malicky (47) reported evidence of hybridization among species of the genus Chaetopteryx, including C. goricensis and C. clara. In general, caution should be applied when analyzing DNA barcode data from C. rugulosa and C. villosa group, which consists of C. villosa, C. gessneri, C. fusca, C. sahlbergi, C. atlantica, C. bosniaca, C. vulture, and C. trinacriae (48), and conclusions must be heavily supported with morphological analysis. For North Macedonia (Supplementary 5), we noticed that species Hydropsyche incognita and H. instabilis share the same BIN, which possibly caused the grade E. H. incognita was probably assigned to different BINs because of potential morphological misidentification. Both specimens of H. incognita under BOLD:AAB1966 clustered with H. instabilis, while H. incognita under BOLD:AAD1254 are clustered separately. A similar situation was noticed with species Drusus cf. plicatus, D. discophorus and D. pelasgus. On the contrary, Philopotamus montanus was assigned to different BINs, as well as Potamophylax latipennis, and both were graded with E. From a Croatian tree (Supplementary 3), we noticed that C. rugulosa rugulosa and C. rugulosa mecsekensis were assigned to different BINs and clustered separately. Still, BAGS recognized them as a single species as they indeed are and graded them with C. Moreover, the subspecies C. rugulosa rugulosa has different BINs, as well as Micropterna sequax and Sericostoma flavicorne. The reason could be geographically structured high intraspecific variability or the presence of potentially new taxa within *M. sequax*, as has been published in Kučinić et al. (49). In the NJ tree for the Albania (Supplementary 8), Drusus juliae and D. kerek have the same BIN. The same BIN was also assigned to species D. dacothracus, D. illyricus, D. pelasgus, D. arbanios. In none of the above examples are synonymous names involved. After inspection of individual data, a fraction of the species graded discordant were

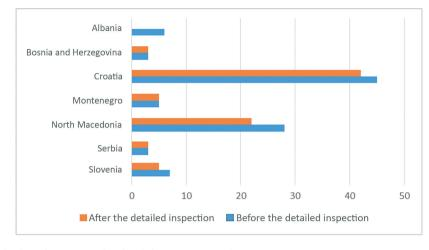


Figure 3. Decrease of the discordant species after detailed inspection according to countries.

deemed concordant, decreasing by 14.07%, the final percentage of "discordant" species (Figure 3).

The discrepancies (Table 2) highlighted above may result from misidentification. To create reliable records in the BOLD database and ultimately gain a comprehensive and applicable database for countries of the Western Balkans, it is necessary to cooperate with narrowly specialized taxonomists. Sequential data should be accompanied by morphological, distributional, and ecological species data. The integrative taxonomic approach should be chosen since misidentification may result from identification based only on genetic sequence or morphology. This is especially a problem in groups with different life stages, such as Trichoptera. The stages of larva and pupa remain morphologically undescribed for many species. Therefore, assigning the correct species name to the sequential data gained solely from such specimens is impossible. This is one of the main problems regarding the DNA barcoding research of caddisflies in the Western Balkans. There are potential misidentified samples in the BOLD database. Kučinić et al. (49) pointed out the example of Glossosoma discophorum and Glossosoma neretvae as the potential consequences of misidentification in the BOLD database.

Observations of BOLD's and BAGS' results led us to the cognition that Croatia, compared to other regional countries, is the most active in DNA barcoding of caddisflies, and it has continuity in this research field. Other Western Balkan countries are at the beginning point of establishing DNA barcoding. The reasons for insufficient activity in DNA barcoding could vary and occur at different points of the DNA barcoding workflow. The major obstacle is still the correct morphological identification of the samples, which is a critical step in creating an applicable reference library of DNA barcodes. The reason is that most of the caddisflies specimens collected during field studies are in the larval stage, and many have not yet been described (50). The larvae of some species are phenotypically very similar in this developmental stage when observed with the naked eye, which further complicates correct identification. This is especially a problem for early career researchers, so inclusive collaboration of established morphologists and early career researchers should be the priority and would aid in solving this obstacle. Another major caveat to large-scale barcoding campaigns in the investigated countries regards the infrastructural demands. Some countries lack adequately equipped laboratories and trained staff to perform DNA barcoding, and lack of funding is the most common hindrance. Wherefore many regional research groups still see morphology as the more realistic identification option for individual specimens (51).

More entries in the BOLD will increase the credibility of sequences and correlated grades. BAGS will still attribute a grade E to morphospecies that displays even a single record (e.g., a single misidentification) in discordant BIN, so the morphospecies-centered approach is more advantageous. However, it is advantageous to apply BAGS to sort out taxonomic incongruences, point out possible cases of human error during the generation of the barcodes, and uncover potential cases of hidden diversity among species (41). Joint studies of caddisflies in surveyed countries would facilitate retrieval of relevant BOLD data for this group, thus enabling a complete insight into their diversity in the Western Balkans. It is a prerequisite for applying novel methods in biomonitoring and bioassessment, such as DNA metabarcoding or environmental DNA. This study's findings reinforce that networking among countries is essential for bioassessment since countries with budget limitations would benefit from being part of large research groups and networks to overcome insufficient national funding, limitations to access international funding, and the most up-to-date biotechnological infrastructures and training programs (37).

Supplementary material is available on-line at https:// hrcak.srce.hr/pb

REFERENCES

- PREVIŠIĆ A, GRAF W, VITECEK S, KUČINIĆ M, BÁLINT M, KERESZTES L, PAULS SU, WARINGER J 2014 Cryptic diversity of caddisflies in the Balkans: the curious case of *Ecclisopteryx species* (Trichoptera: Limnephilidae). Arthropod sys phylogeny 72: 309–329
- 2. VITEČEK S, PREVIŠIĆ A, KUČINIĆ M, BÁLINT M, KERESZTES L, WARINGER J, PAULS SU, MALICKY H, GRAF W 2015 Description of a new species of *Wormaldia* from Sardinia and a new *Drusus* species from the Western Balkans (Trichoptera, Philopotamidae, Limnephilidae). Zookeys 496: 85–103 https://doi.org/10.3897/zookeys.496.9169
- ŽGANEC K, LUNKO P, STROJ A, MAMOS T, GRABOWSKI M 2016 Distribution, ecology and conservation status of two endemic amphipods, *Echinogammarus acarinatus* and *Fontogammarus dalmatinus*, from the Dinaric karst rivers, Balkan Peninsula. J Limnol 52: 13–26 https://doi.org/10.1051/limn/2015036
- 4. BAKRAČ A, RIMCESKA B, BILBIJA B, ATANACKOVIC A, DZAFEROVIC A, NIKOLIC V, MARKOVIĆ V 2021 Aquatic Macroinvertebrates Diversity in the Upper Stretch of Una River (Una National Park, SW Bosnia and Herzegovina). Ecol Balk 13: 131–141
- PREVIŠIĆ A, SCHNITZLER J, KUČINIĆ M, GRAF W, IBRA-HIMI H, KEROVEC M, PAULS SU 2014b Microscale vicariance and diversification of Western Balkan caddisflies linked to karstification. Freshw Sci 33: 250–262 https://doi.org/10.1086/674430
- 6. DMITROVIĆ D, SAVIĆ D, PEŠIĆ V 2016 Discharge, substrate type and temperature as factors affecting gastropod assemblages in springs in northwestern Bosnia and Herzegovina. Arch Biol Sci 68: 613–621 https://doi.org/10.2298/ABS151009052D
- SCHMIDT-KLOIBER A, NEU PJ, MALICKY M, BORG-WARDT F, MALICKY H, GRAF W 2017 Aquatic biodiversity in Europe: a unique dataset on the distribution of Trichoptera species with important implications for conservation. Hydrobiologia 797: 11–27 https://doi.org/10.1007/s10750-017-3116-4
- BARUDANOVIĆ S 2019 Biodiversity in Bosnia-Herzegovina. In: T. Pullailah (ed) Global Biodiversity, Volume 2: Selected Countries in Europe. Academic Press, Oakville, p 1–23
- **9.** BOTOSANEANU L 1960 Trichopteres de Yougoslavie recueillis par le Dr. F. Schmid. Deutsch Entomol Z 7: 261–293
- MARINKOVIĆ-GOSPODNETIĆ M 1970 Descriptions of some species of Trichoptera from Yugoslavia. God Biol inst Sarajevo 23: 77–84
- MARINKOVIĆ-GOSPODNETIĆ M 1971 The species of the genus Drusus in Yugoslavia. God Biol inst Sarajevo 24: 105–109
- 12. MARINKOVIĆ-GOSPODNETIĆ M 1976 The differentiation of *Drusus* species of the group bosnicus. In: H Malicky (ed). Proceedings of the First International Symposium on Trichoptera. The Hague, Netherlands, Dr. W. Junk Publishers, p 77–85
- 13. MARINKOVIĆ-GOSPODNETIĆ M 1978 Some characteristics of the Yugoslav fauna of Trichoptera. In M.I. Crichton (ed) Proceedings of the Second International Symposium on Trichoptera, The Hague, Netherlands, Dr. W. Junk Publishers, p 35–40
- MARINKOVIĆ-GOSPODNETIĆ M 1988 Dve nove vrste Glossosoma (Trichoptera, Insecta) u Jugoslaviji (Two new species of Glossosoma (Trichoptera, Insecta) in Yugoslavia, in Serbian language). God Biol inst Sarajevo 41: 41–49
- 15. KUČINIĆ M, PREVIŠIĆ A, GOTTSTEIN S, HRAŠOVEC B, STANIĆ-KOŠTROMAN S, PERNEK M, DELIĆ A 2008 Description of the larvae of *Drusus radovanovici septentrionis* Marinković-Gospodnetić, 1976 and *Drusus croaticus* Marinković-

Gospodnetić, 1971 (Trichoptera: Limnephilidae) from Bosnia and Herzegovina, and Croatia. Zootaxa 1783: 1–17 https://doi.org/10.11646/zootaxa.1783.1.1

- 16. KUČINIĆ M, PREVIŠIĆ A, STANIĆ-KOŠTROMAN S, FRANJEVIĆ M, ŠERIĆ JELASKA L, DELIĆ A, POSILOVIĆ H 2010 Description of the larvae of *Drusus ramae* Marinković– Gospodnetić and Drusus medianus Marinković–Gospodnetić (Trichoptera: Limnephilidae) with some genetic, distributional, ecological, faunal and conservation notes. Zootaxa 2484: 1–24 https://doi.org/10.11646/zootaxa.2484.1.1
- KUČINIĆ M, PREVIŠIĆ A, GRAF W, MIHOCI I, ŠOUFEK M, STANIĆ-KOŠTROMAN S, LELO S, VITECEK S, WAR-INGER J 2015 Larval description of *Drusus bosnicus* Klapálek 1899 (Trichoptera: Limnephilidae), with distributional, molecular and ecological features. Zootaxa 3957: 85–97 https://doi.org/10.11646/zootaxa.3957.1.7
- 18. WARINGER J, PREVIŠIĆ A, KUČINIĆ M, GRAF W, VITECEK S, KERESZTES L, BÁLINT M, PAULS SU 2016 Larval morphology of the Western Balkans endemic caddisflies Drusus krusniki Malicky 1981, D. vernonensis Malicky 1989, and D. vespertinus Marinković 1976 (Trichoptera, Limnephilidae, Drusinae). Zootaxa 4083: 483–500 https://doi.org/10.11646/zootaxa.4083.4.2
- 19. VUČKOVIĆ I, KUČINIĆ M, ĆUKUŠIĆ A, VUKOVIĆ M, ĆUK R, STANIĆ-KOŠTROMAN S, CERJANEC D, PLAN-TAK M 2021 Biodiversity, DNA barcoding data and ecological traits of caddisflies (Insecta, Trichoptera) in the catchment area of the Mediterranean karst River Cetina (Croatia). Ecol Montenegrina 44: 66–95 https://doi.org/10.37828/em.2021.44.10
- 20. IBRAHIMI H, KUČINIĆ M, GASHI A, GRAPCI-KOTORI L 2012 The caddisfly fauna (Insecta, Trichoptera) of the rivers of the Black Sea basin in Kosovo with distributional data for some rare species. ZooKeys 182: 71–85 https://doi.org/10.3897/zookeys.182.2485
- IBRAHIMI H, KUČINIĆ M, GASHI A, GRAPCI-KOTORI L 2014 Trichoptera Biodiversity of the Aegean and Adriatic Sea Basins in the Republic of Kosovo. J Insect Sci, 14: 209–1 https://doi.org/10.1093/jisesa/ieu071
- 22. PETROVIĆ A, SIMIĆ V, MILOŠEVIĆ D, PAUNOVIĆ M, SIVEC I 2014 Diversity and Distributional Patterns of Stoneflies (Insecta: Plecoptera) in the Aquatic Ecosystems of Serbia (Central Balkan Peninsula). Acta zool bulg 66: 517–526 https://radar.ibiss.bg.ac.rs/handle/123456789/2107
- 23. PETROVIĆ A, MILOŠEVIĆ D, PAUNOVIĆ M, SIMIĆ S, ĐORĐEVIĆ N, STOJKOVIĆ M, SIMIĆ V 2015 New data on the distribution and ecology of the mayfly larvae (Insecta: Ephemeroptera) of Serbia (central part of the Balkan Peninsula). Turk J Zool 39: 195–209 https://doi.org/10.3906/zoo-1304-2
- 24. SLAVEVSKA-STAMENKOVIĆ V, RIMCHESKA B, VIDI-NOVA Y, TYUFEKCHIEVA V, RISTOVSKA M, SMILJKOV S, PAUNOVIĆ M, PRELIĆ D 2016 New Data on Ephemeroptera, Plecoptera and Trichoptera from the Republic of Macedonia. Acta Zool Bulg 68: 199–206 http://www.ephemeroptera-galactica.com/ pubs/pub_s/pubslavevskav2016p199.pdf
- 25. WARINGER J, GRAF W, MALICKY H 2013 Problems associated with extrapolating ecological traits to higher-than-species level exemplified in the description of the larvae of *Potamophylax haidukorum* Malicky, 1999, *Potamophylax winneguthi* (Klapálek, 1902) and *Melampophylax austriacus* Malicky, 1990. Limnologica 43: 441–450 https://doi.org/10.1016/j.limno.2013.02.001
- 26. STANIĆ-KOŠTROMAN S, PREVIŠIĆ A, PLANINIĆ A, KUČINIĆ M, ŠKOBIĆ D, DEDIĆ A, DURBEŠIĆ P 2015 Environmental determinants of contrasting caddisfly (Insecta, Trichop-

tera) biodiversity in the Neretva and Bosna river basins (Bosnia and Herzegovina) under temperate and mediterranean climates. Int Rev Hydrobiol 100: 79-95 https://doi.org/10.1002/iroh.201301631

- 27. VALLADOLID M, KUČINIĆ M, ARAUZO M, CERJANEC D, ĆUK R, DORDA BA, LODOVICI O, STANIĆ-KOŠTROMAN S, VUČKOVIĆ I, REY I 2020 The Rhyacophila fasciata Group in Croatia and Bosnia and Herzegovina: Rhyacophila f. fasciata Hagen 1859 and the description of two new subspecies, Rhyacophila fasciata delici Kučinić Valladolid (ssp. nov.) from Croatia and Bosnia and Herzegovina and Rhyacophila fasciata viteceki Valladolid Kučinić (ssp. nov.) from Bosnia and Herzegovina (Trichoptera: Rhyacophilidae). Zootaxa 4885 https://doi.org/10.11646/zootaxa.4885.1.3
- 28. PROMMI TO, THANI I 2014 Diversity of Trichoptera Fauna and its Correlation with Water Quality Parameters at Pasak Cholasit reservoir, Central Thailand. Env Nat Res 12: 35-41 https://www.thaiscience.info/journals/Article/ENRJ/10972512.pdf
- 29. HEBERT PDN, CYWINSKAA, BALL SL, DEWAARD JR 2003 Biological identifications through DNA barcodes. Proc Royal Soc B 270: 313-321 https://doi.org/10.1098/rspb.2002.2218
- 30. KECK F, VASSELON V, RIMET F, BOUCHEZ A, KAHLERT M 2018 Boosting DNA metabarcoding for biomonitoring with phylogenetic estimation of operational taxonomic units' ecological profiles. Mol Ecol Res 18: 1299-1309 https://doi.org/10.1111/1755-0998.12919
- 31. PAKIZA M, SAJID SN, HUSSAIN A, MAQSOOD S, IMTIAZ U, ALI H, REHMAN S, MAHBOOB SH, RAY S, RUBAB A, ZAFAR S 2019 Applications of DNA barcoding and future directions. J Biodivers Environ 13: 1-6
- 32. RATNASINGHAM S, HEBERT PDN 2007 BOLD: The Barcode of Life Data System (www.barcodinglife.org). Mol Ecol Notes 7: 355-364 https://doi.org/10.1111/j.1471-8286.2007.01678.x
- 33. SAYERS E W, AGARWALA R, BOLTON EE, BRISTER JR, CANESE K, CLARK K, CONNOR R, FIORINI N, FUNK K, HEFFERON T, HOLMES JB, KIM S, KIMCHI A, KITTS PA, LATHROP S, LU Z, MADDEN TL, MARCHLER-BAUER A, PHAN L, SCHNEIDER VA, SCHOCH CL, PRUITT KD, OS-TELL J 2019 Database resources of the National Center for Biotechnology Information. Nucleic acids res 47: D23-D28 https://doi.org/10.1093/nar/gky1069
- 34. RADULOVICI AE, VIEIRA PE, DUARTE S, TEIXEIRA MAL, BORGES LMS, DEAGLE B, MAJANEVA S, RED-MOND N, SCHULTZ JA, COSTA FO 2021 Revision and annotation of DNA barcode records for marine invertebrates: report of the 8th iBOL conference hackathon. Metabarcoding Metagenom 5: 207-217 https://doi.org/10.3897/mbmg.5.67862
- 35. KELLER A, HOHLFELD S, KOLTER A, SCHULTZ J, GE-MEINHOLZER B, ANKENBRAND M J 2020 BCdatabaser: On-the-fly reference database creation for (meta-)barcoding. Bioinformatics 36: 2630-2631 https://doi.org/10.1093/bioinformatics/btz960
- 36. LEESE F, ALTERMATT F, BOUCHEZ A, EKREM T, HER-ING D, MEISSNER K, MERGEN P, PAWLOWSKI J, PIG-GOTT J, RIMET F, STEINKE D, TABERLET P, WEIGAND A, ABARENKOV K, BEJA P, BERVOETS L, BJÖRNSDÓTTIR S, BOETS P, BOGGERO A, ... ZIMMERMANN J 2016 DNAqua-Net: Developing new genetic tools for bioassessment and monitoring of aquatic ecosystems in Europe. Res Ideas Outcomes 2: e11321 https://doi.org/10.3897/rio.2.e11321
- 37. LEESE F, BOUCHEZ A, ABARENKOV K, ALTERMATT F, BORJAA, BRUCEK, EKREMT, ČIAMPORF, ČIAMPOROVÁ-ZAŤOVIČOVÁ Z, COSTA FO, DUARTE S, ELBRECHT V,

FONTANETO D, FRANC A, GEIGER MF, HERING D, KAHLERT M, KALAMUJIĆ STROIL B, KELLY M, KESKIN E, LISKA I, MERGEN P, MEISSNER K, PAWLOWSKI J, PENEV L, REYJOL Y, ROTTER A, STEINKE D, VAN DER WAL B, VITECEK S, ZIMMERMANN J, WEIGAND AM 2018 Why We Need Sustainable Networks Bridging Countries, Disciplines, Cultures and Generations for Aquatic Biomonitoring 2.0: A Perspective Derived From the DNAqua-Net COST Action Adv Ecol Res 58: 63-99

https://doi.org/10.1016/bs.aecr.2018.01.001

- 38. WEIGAND H, BEERMANN A J, ČIAMPOR F, COSTA FO, CSABAI Z, DUARTE S, GEIGER MF, GRABOWSKI M, RI-MET F, RULIK B, STRAND M, SZUCSICH N, WEIGAND AM, WILLASSEN E, WYLER SA, BOUCHEZ A, BORJA A, ČIAMPOROVÁ-ZAŤOVIČOVÁ Z, FERREIRA S, ... EKREM T 2019 DNA barcode reference libraries for the monitoring of aquatic biota in Europe: Gap-analysis and recommendations for future work. Sci Total Environ 678: 499-524 https://doi.org/10.1016/j.scitotenv.2019.04.247
- 39. RIMET F, AYLAGAS E, BORJA A, BOUCHEZ A, CANINO A, CHAUVIN C, CHONOVA T, CIAMPOR JR F, COSTA FO, FERRARI BJD, GASTINEAU R, GOULON C, GUGGER M, HOLZMANN M, JAHN R, KAHLERT M, KUSBER W-H, LAPLACE-TREYTURE C, LEESE F, LELIAERT F, MANN DG, MARCHAND F, MÉLÉDER V, PAWLOWSKI J, RASCO-NIS, RIVERAS, ROUGERIER, SCHWEIZERM, TROBAJO R, VASSELON V, VIVIEN R, WEIGAND A, WITKOWSKI A, ZIMMERMANN J, EKREM T 2021 Metadata standards and practical guidelines for specimen and DNA curation when building barcode reference libraries for aquatic life. Metabarcoding Metagenom 5: 17-33 https://doi.org/10.3897/mbmg.5.58056
- 40. FONTES JT, VIEIRA PE, EKREM T, SOARES P, COSTA FO 2021 BAGS: An automated Barcode, Audit & Grade System for DNA barcode reference libraries. Mol Ecol Res 21: 573-583 https://doi.org/10.1111/1755-0998.13262
- 41. COSTA FO, LANDI M, MARTINS R, COSTA MH, COSTA ME, CARNEIRO M, CARVALHO GR 2012 A ranking system for reference libraries of DNA barcodes: application to marine fish species from Portugal. PloS One 7: 1-9 https://doi.org/10.1371/journal.pone.0035858
- 42. OLIVEIRA LM, KNEBELSBERGER T, LANDI M, SOARES P, RAUPACH MJ, COSTA FO 2016 Assembling and auditing a comprehensive DNA barcode reference library for European marine fishes. J Fish Biol 89: 2741-2754 https://doi.org/10.1111/jfb.13169
- 43. RATNASINGHAM S, HEBERT PDN 2013 A DNA-Based Registry for All Animal Species: The Barcode Index Number (BIN) System. PLoS ONE 8: e66213 https://doi.org/10.1371/journal.pone.0066213
- 44. LEITE BR, VIEIRA PE, TEIXEIRA MAL, LOBO-ARTEAGA J, HOLLATZ C, BORGES LMS, DUARTE S, TRONCOSO JS, COSTA FO 2020 Gap-analysis and annotated reference library for supporting macroinvertebrate metabarcoding in Atlantic Iberia. Reg Stud Mar Sci 36: 101307 https://doi.org/10.1016/j.rsma.2020.101307
- 45. KUČINIĆ M, SZIVAK I, PAULS S, BALINT M, DELIĆ A, VUČKOVIĆ I 2013 Chaetopteryx bucari sp. n., a new species from the Chaetopteryx rugulosa group from Croatia (Insecta, Trichoptera, Limnephilidae) with molecular, taxonomic and ecological notes on the group. ZooKeys 320: 1-28 https://doi.org/10.3897/zookeys.320.4565
- 46. OLÁH J, KOVÁCS T, SIVEC I, SZIVÁK I, URBANIČ G 2012 Seven new species in the Chaetopteryx rugulosa species group: applying the phylogenetic species concept and the sexual selection

theory (Trichoptera: Limnephilidae). Folia Historico Naturalia Musei Matraensis 36: 51–79

- MALICKY H 2014 Comments on two recently published papers on *Cheumatopsyche* (Hydropsychidae) and *Chaetopteryx* (Limnephilidae). Braueria 41: 51–53
- 48. DESTANOVIĆ D, UŠANOVIĆ L, LASIĆ L, HANJALIĆ J, KALAMUJIĆ STROIL B 2021 Is cytochrome c oxidase subunit I (COI) the right DNA barcoding marker for the Chaetopteryx villosa group? ARPHA Conference Abstracts 4: e64707 https://doi.org/10.3897/aca.4.e64707
- 49. KUČINIĆ M, ĆUKUŠIĆ A, ŽALAC S, DELIĆ A, CERJANEC D, PODNAR M, ĆUK R, VUČKOVIĆ I, PREVIŠIĆ A, VUKOVIĆ M, STANIĆ KOŠTROMAN S, BUKVIĆ V, ŠALINOVIĆ A, PLANTAK M 2020 Springs: DNA barcoding of

caddisflies (Insecta, Trichoptera) in Croatia with notes on taxonomy and conservation biology. Nat Croat 29: 73–98 https://doi.org/10.20302/NC.2020.29.8

- 50. WARINGER J, GRAF W 2011 Atlas der mitteleuropäischen Köcherfliegenlarven (Atlas of Central European Trichoptera Larvae). Erik Mauch Verlag Dinkelscherben pp 469
- 51. GRANT DM, BRODNICKE OB, EVANKOW AM, FER-REIRA AO, FONTES JT, HANSEN AK, JENSEN MR, KA-LAYCI TE, LEEPER A, PATIL SK, PRATI S, REUNAMO A, ROBERTS AJ, SHIGDEL R, TYUKOSOVA V, BENDIKSBY M, BLAALID R, COSTA FO, HOLLINGSWORTH PM, STUR E, EKREM T 2021 The Future of DNA Barcoding: Reflections from Early Career Researchers. Diversity 13: 313 https://doi.org/10.3390/d13070313